spirax sarco

TI-P060-01 CMGT Issue 8

# HV3 **Stop Valve**

#### **Description**

A bronze bodied globe valve for steam, water, oil or air applications. To BS 5154 Series A.

### Sizes and pipe connections

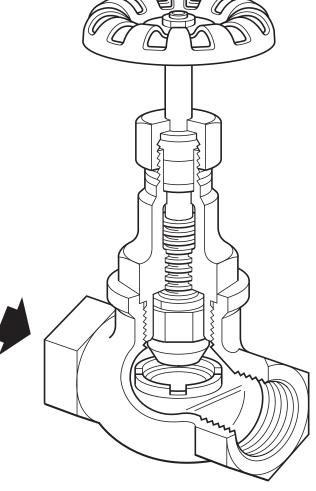
 $\frac{1}{2}$ ",  $\frac{3}{4}$ ", 1",  $\frac{1}{4}$ ",  $\frac{1}{2}$ " and 2" screwed BSP parallel.

## K, values

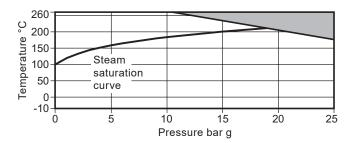
Size	1/2"	3/4"	1"	11/4"	1½"	2"
K,	1.3	1.6	4.2	13.8	19.7	28

For conversion:

 $C_v (UK) = K_v \times 0.963$   $C_v (US) = K_v \times 1.156$ 



## Pressure/temperature limits

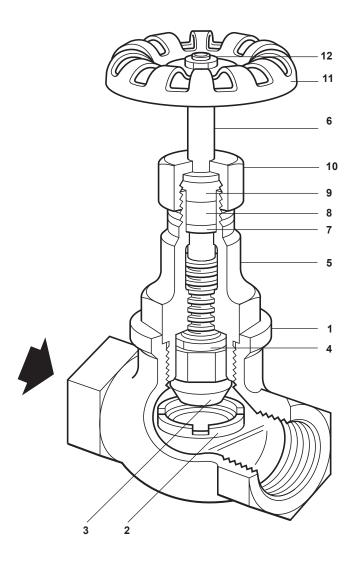


The product must not be used in this region.

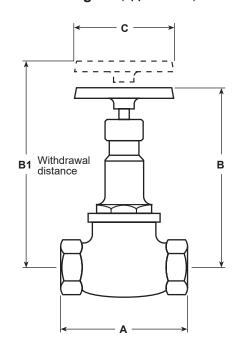
Maxim	num body design conditions	PN25		
РМА	Maximum allowable pressure	25 bar g @ 170 °C		
ТМА	Maximum allowable temperature	260 °C @ 10.5 bar g		
Minim	um allowable temperature	-10 °C		
РМО	Maximum operating pressure	25 bar g @ 170 °C		
ТМО	Maximum operating temperature	260 °C @ 10.5 bar g		
Minim	um operating temperature	-10 °C		
Designed for a maximum cold hydraulic test pressure of 38 bar g				

## **Materials**

No.	Part		Material	
1	Body		Gunmetal	BS 1400 LG2
2	Valve seat		Stainless steel	AISI 431
3	Valve		Stainless steel	AISI 431
4	Lock-nut		Gunmetal	BS 1400 LG2
5	Bonnet		Gunmetal	BS 1400 LG2
	Stem	1/2" - 1"	Austenitic stainless steel	BS 970 303 S31
6		11/4" - 2"	Gunmetal	BS 1400 LG2
7	Washer		Gunmetal	BS 1400 LG2
8	Gland packing		PTFE	
9	Gland		Gunmetal	BS 1400 LG2
10	Packing nut		Gunmetal	BS 1400 LG2
11	Handwheel		Aluminium	DIN 1725 GK-A1 Si 1
12	Handwheel nut		Brass	DIN 17660 MS63



## Dimensions/weights (approximate) in mm and kg



Size	Α	В	B1	С	Weight
1/2"	67	102	110	60	0.60
3/4"	80	110	125	60	0.86
1"	95	130	146	80	1.30
11/4"	112	144	160	100	2.08
11/2"	132	144	160	100	2.86
2"	160	174	203	120	4.65

#### Safety information, installation and maintenance

For full details see the Installation and Maintenance Instructions (IM-P060-04) supplied with the product.

#### Installation note:

Install the valve in the direction of flow given by the arrow on the body. The valve can be installed in any plane but not with the handwheel below the valve body.

#### Disposal

The product is recyclable. No ecological hazard is anticipated with the disposal of this product, providing due care is taken.

#### How to order

Example: 1 off Spirax Sarco HV3 stop valve having 1½ BSP parallel connections.

#### **Spare parts**

The spare parts available are shown in heavy outline. Parts drawn in a grey line are not supplied as spares.

#### **Available spares**

Valve and seat assembly	2, 3
Gland packing (packet of 3)	8

#### How to order spares

Always order spares by using the description given in the column headed 'Available spares' and state the size and type of valve.

**Example:** 1 - Valve and seat assembly for a 1" Spirax Sarco HV3 stop valve.

**Note:** The above spares are applicable to the HV3 stop valve only, identified by its blue handwheel.

They are not interchangeable with spares for the HV1 stop valve identified by its green handwheel, or the HV2 stop valve, identified by its red handwheel.

