Filter silencers LFU

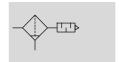
FESTO



Filter silencers LFU FESTO

Technical data

Function



- N - Flow rate 4,000 ... 12,500 l/min

Temperature range

Operating pressure
0 ... 16 bar



The filter silencer cleans all exhaust air from pneumatic control systems. The exhaust air is discharged into the atmosphere via a fine filter cartridge (degree of filtration: >99.99%).

At the same time, exhaust noise is greatly reduced. Condensate is collected in the lower plastic bowl and can be discharged via the condensate drain.

 Removes up to 99.99% of oil and other contaminants from exhaust air • The silencer reduces exhaust noise regardless of frequency

General technical data							
Size		G1/4	G3/8	G ¹ / ₂	G1		
Pneumatic connection		G1/4	G3/8	G ¹ / ₂	G1		
Mounting position		Vertical ±5°	<u>.</u>		•		
Grade of filtration	[µm]	1					
Condensate drain		Manual rotary					
Flow rate with respect	[l/min]	≥4,000	≥4,700	≤6,000	≤12,500		
to atmosphere ¹⁾							
Noise reduction ¹⁾		Reduction by 40 dB(A	4)	>40 dB(A)	>40 dB(A)		

¹⁾ At 6 bar.

2

Note: This product conforms to ISO 1179-1 and to ISO 228-1

Operating and environmental conditions							
Size	G1/4	G3/8	G ¹ / ₂	G1			
Operating pressure [bar]	0 16						
Operating medium	Compressed air in accordance with ISO 8573-1:2010 [7:4:4]						
Note on operating/pilot medium	Operation with lubricated medium possible (in which case lubricated operation will always be required)						
Ambient temperature [°C]	-10 +60		0 +100				
Corrosion resistance class CRC ¹⁾	2		1				

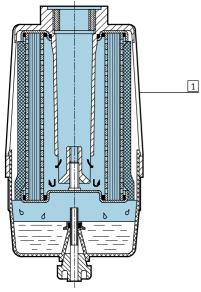
1) Corrosion resistance class 2 according to Festo standard 940 070 Components subject to moderate corrosion stress. Externally visible parts with primarily decorative surface requirements which are in direct contact with a normal industrial environment or media such as coolants or lubricating agents.

Weight [g]						
Size	G1/4	G3/8	G½	G1		
Filter silencer	190	190	570	1,010		


Filter silencers LFU FESTO

Technical data

Materials Sectional view Filter silencer



Filter silencer			
1 Housing	PP		
Note on materials	RoHS-compliant		
	Free of copper and PTFE		



Connection	D1	D2	H1	H2	=©1	Part No.	Туре
G1/4	G1/4	77	131	7	26	539132	LFU-1/4
G3/8	G3/8	77	131	7	26	539133	LFU-3/8
G1/2	G ¹ / ₂	90	180	12	36	10494	LFU-1/2
G1	G1	110	252	15	50	10495	LFU-1

 $[\]cdot$ | \cdot | Note: This product conforms to ISO 1179-1 and to ISO 228-1

3

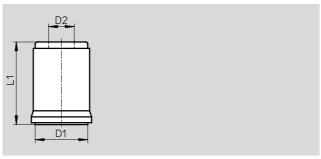
Filter silencers LFU FESTO

Accessories

Filter cartridge LFPU

Note on material: RoHS-compliant Free of copper and PTFE





Dimensions and ordering data								
For connection	D1	D2	L1	Part No.	Туре			
	Ø	Ø						
G1/4, G3/8	60	28	69	539134	LFPU-1/4-3/8			
G ¹ / ₂	70	34.8	110	10496	LFPU-1/2			
G1	82	42.8	180	10497	LFPU-1			